2023 Earnings Conference 6164

Ledtech Electronics Corp.

http://www.ledtech.com.tw

2023/12/19



Disclaimer

- Contents of this presentation are based on CPAcertified financial statements prepared in accordance with IFRS. The full content and data are subject to the financial statements.
- The presentation may contain statements regarding the future based on current expectations and are subject to known or unknown risks or uncertainties. Actual future results may differ significantly.
- Unless otherwise required by law, the Company is not obliged to update its future prospects in response to new information or future events.



Agenda

- I · Company Introduction
- II · Operating Results
- III New Business Opportunities Prospects



Milestone







1 9 7 7

1990

1 9 9 1

1 9 9 5

2 0 0 2

2 0 0 7

Ledtech established in Taiwan GELWIN established in Hong Kong

Ledtech China Factory established in Zhaoqing

Ledtech USA established in L.A..

Ledtech went public in OTC.

Energyled Corp. established for lighting products. BioLED brand name completed.



BioLED Brand Promotion



2 0 0 8

2 0 1 5

2 0 1 7

2 0 1 8

2 0 2 3 ~

LEDTECH went public in TWSE.(6164) Joint Venture LEDTECH UK In United Kingdom China production base was complete in Zhaoqing

Ledtech Qingdao established

BioLED
 Developed UVC
 cleaning and
 sterilization products

2 0 2 1

Ledtech hatches more new business and launch the solutions

Business Philosophy



We greatly value customer experience and feedback, and we strive to fulfill customer expectations no matter the circumstance. Chairman Frank Liu states: "Adhering to the service concept of personally practicing and cooperating with customers, along with the willingness to share the journey, allows customers to experience the highest quality of service."

Ledtech DNA

Sincere, Responsible, Ever-Dedicated

Corporation Philosophy



From LED indication to display and sensing applications, it promotes social and economic development and enables the human group as a whole to move towards a better future.





Connect various optical technology products with AIOT to create a new generation of human civilization in the future.



Focus on energy saving and carbon reduction, product development and practical application, and implement the mission of sustainable environmental protection in enterprise operations.



ESG sustainable development

Pay attention to the sustainable development of Environmental, Social, Governance fields, and become a sustainable enterprise advocated by the international community.



Locations



Locations


Locations are in Taiwan, China, Europe and the United States



Taiwan HQ China Factory in Zhaoqing City Ledtech USA Joint Venture in UK




Certifications













TS 16949

QS-9000 / ISO-9002

ISO-9001

ISO-14001

ISO / TS-16949

LEDTECH LED Components Series

LED Lamp



LED Display





SMD LED



Chip On Board LED







High Power LED





COB NEW LED





Products Introduction

Energyled LED lighting products





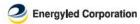







熾環燈 6吋 ECLIPSE LIGHT 6"

Direct light / Indirect light Solar Eclipse Idea / 日全蝕光線概念













Products Introduction

Successful Projects In the export area



Professional production line









Business Prospects

2023 Ledtech Main Business





LED Lamp	LED Display
SMD LED	LED Backlight
Based LED	Rigid Light Strip
Flexible Light Strip	High Power LED







LED component and module applications

1.Own Brand

2. Highest quality

3. Modular design

LED lighting applications

1.ODM/OEM

2. Strengthen **Energyled brand**

3. Expanded new products

4. B2B applications

Low temp. lighting -**Export opportunity**

1. Numbers of sales: Over than 30,000K pcs

2. Customized design

3. Collaboration with

New business and solutions

1. Energy saving and environmental protection

2.Integrate strategic partners

3. Create smart family life

famous brands worldwide 4.Sustainable development of enterprises



Business Prospects

Led module applications in 2024



Business Prospects

Lighting product opportunities in 2024



OEM / **ODM Clients**

Increase the proportion of customized products. Actively participate in public works projects.



Strengthen own brand

The leading brand in the lighting industry. Both energy saving and environmental protection labels.



Expand new products

Bringing different lighting design options to designers



Convenience stores and chain companies

1.Low temp. lighting

2. Signboard lighting

3.ESG application products





















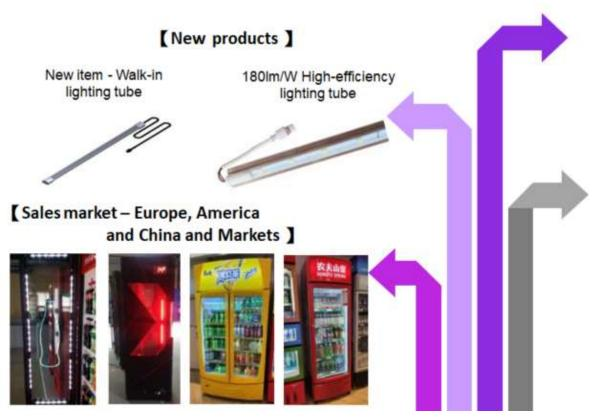






Business Prospects

Low temp. lighting – Export opportunity in 2024



[Increase value-added product lines]

Different kinds of Disc lamp and lighting tube combined with camera





[Expand the field of application]

Win cooler / Hypermarket, Freezer. / Wholesale market . All kinds of disc lamps / Refrigerated area lighting / beverage vending machines.







3Q23 Results

In NT thousand	3Q23		2 Q 23		QoQ	3Q22		YoY
	金額	%	金額	%	%	金額	%	%
Net Sales	159, 483	100.0	202, 378	100.0	(21)	214, 320	100.0	(26)
COGS	117, 656	73.8	150, 360	74.3	(22)	154, 737	72. 2	(24)
Gross Profit	41,827	26. 2	52,018	25.7	(20)	59, 583	27.8	(30)
Operating Expense	58, 747	36.8	62, 488	30.9	(6)	65, 539	30.6	(10)
Operating Profit	(16, 920)	(10.6)	(10, 470)	(5.1)	(62)	(5,956)	(2.8)	(184)
Other Income/Expense	19, 239	12.0	1, 473	0.7	1,206	19, 844	9. 2	(3)
Profit Before Tax	2, 319	1.4	(8, 997)	(4.4)	126	13,888	6.4	(83)
Income Tax Expenses	3, 164	2.0	2, 201	1.1	44	(3, 146)	(1.4)	201
Non-Controlling Interest	(733)	(0.5)	(236)	(0.1)	(211)	631	0.3	(216)
Profit Attributable to Parent	6, 216	3. 9	(6, 560)	(3.2)	195	10, 111	4.7	(39)
After Tax EPS	0.06		(0.07)			0.10		
Shares:(thousand shares)	100,000		100,000			100,000		

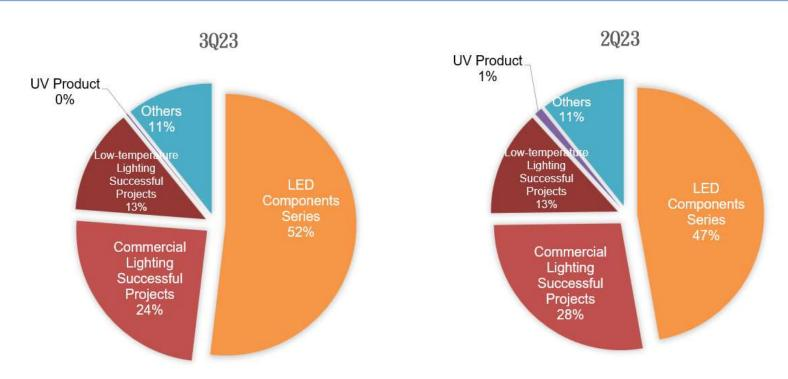
3Q23YTD Results

In NT thousand	3Q23		3Q22		YoY
	金額	%	金額	%	%
Net Sales	534,860	100.0	690, 583	100.0	(23)
COGS	397, 756	74. 4	519, 557	75. 2	(23)
Gross Profit	137, 104	25.6	171,026	24.8	(20)
Operating Expense	181,838	34.0	199, 606	28.9	(9)
Operating Profit	(44, 734)	(8.4)	(28, 580)	(4.1)	(57)
Other Income/Expense	26, 237	5.0	73, 087	10.4	(64)
Profit Before Tax	(18, 497)	(3.4)	44,507	6.3	(142)
Income Tax Expenses	7, 876	1.4	(8,638)	(1.3)	191
Non-Controlling Interest	(1, 499)	(0.4)	1,544	0.1	(197)
Profit Attributable to Parent	(9, 122)	(1.6)	34, 325	4. 9	(127)
After Tax EPS	(0.09)		0.34		
Shares:(thousand shares)	100,000		100,000		

Other Incomes/Other Expenses

In NT\$ thousand	3Q23	3Q23YTD
Net Interest	(459)	1, 109
FX	15, 754	11, 165
0thers	3, 944	13, 963
Total OIOE	19, 239	26, 237

3Q23 Revenue Contribution by Product

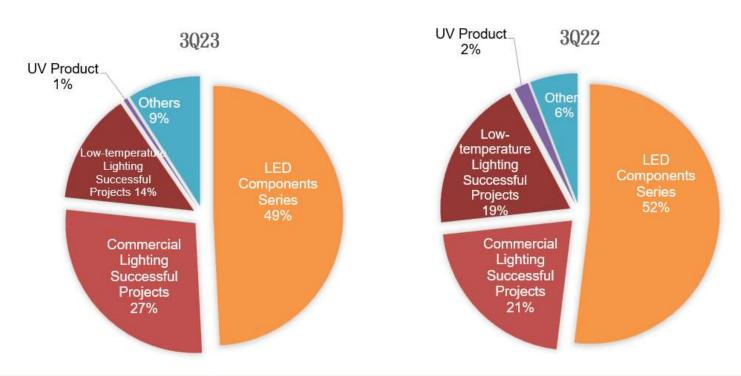


LED Components Series	LAMP、CHIP LED、DISPLAY、HIGH POWER、BACKLIGHT、COB、SMD etc.
Commercial Lighting Successful Projects	Led Bulbs `Led Tubes `Panel Light `Spot Light `Flood Light `Flood Light `High/Low Bay Light `Street Light etc.
Low-temperature Lighting Successful Projects	Led Bulbs \ Led Tubes etc.
UV Product	Ultraviolet Disinfection Lamp 、 UVC Led Tubes etc.
Others	Raw materials and parts

3Q23 Revenue by Product

In NT thousand	3Q23	2Q23	QoQ
LED Components Series	82, 740	95, 529	-13%
Commercial Lighting Successful Projects	38, 811	55, 823	-30%
Low-temperature Lighting Successful Projects	20, 653	27, 238	-24%
UV Product	243	2, 081	-88%
0thers	17, 034	21, 707	-22%

3Q23YTD Revenue Contribution by Product



LED Components Series	LAMP、CHIP LED、DISPLAY、HIGH POWER、BACKLIGHT、COB、SMD etc.
Commercial Lighting Successful Projects	Led Bulbs `Led Tubes `Panel Light `Spot Light `Flood Light `Flood Light `High/Low Bay Light `Street Light etc.
Low-temperature Lighting Successful Projects	Led Bulbs 、Led Tubes etc.
UV Product	Ultraviolet Disinfection Lamp \ UVC Led Tubes etc.
Others	Raw materials and parts

3Q23YTD Revenue by Product

In NT thousand	3Q23	3Q22	QoQ
LED Components Series	263, 095	358, 503	-27%
Commercial Lighting Successful Projects	146, 926	147, 574	0%
Low-temperature Lighting Successful Projects	73, 665	131, 234	-44%
UV Product	2, 528	12, 264	-79%
0thers	48, 646	41,008	19%

Balance Sheet

In NT thousand	3 Q 23		2Q23		3 Q 22	
	Amount	%	Amount	%	Amount	%
Cash & Equivalent	630,829	37	615,020	33	428, 406	22
Accounts Receivable	139, 342	8	173, 454	9	210,841	11
Inventories	125, 581	7	134,700	7	191, 484	10
Current Assets	991, 316	58	1, 128, 857	61	1, 187, 081	62
Total Assets	1,697,181	100	1,839,149	100	1, 928, 526	100
Short Term Debt	155,000	9	258,000	14	325,000	17
Accounts Payable	111,603	7	121, 150	7	156, 437	8
Current Liabilities	411,556	24	599, 442	33	654, 856	34
Long Term Debt	115, 735	7	97, 979	6	44, 713	2
Total Liabilities	566,004	33	731, 944	40	739, 770	38
Equities	1, 131, 177	67	1, 107, 205	60	1, 188, 756	62
Key Indices						
Current Ratio (x)	2.41		1.88		1.81	
Quick Ratio (x)	2.10		1.66		1.52	





New Business Opportunities Prospects

Ledtech Electronics corp.

General Manager

Daniel Ho

THE END

Thank You

Q & A

